Precious Possessions

NOTEBOOK PAGE

Materials:

- Cardstock white
- Copy paper
- · Puncturing tool
- Double-sided tape or glue stick
- Scissors
- · Coloring pencils, crayons or markers
- Notebook Templates: Main Pages, A (BW) or B (color)

Parent/Teacher Preparation:

- Print the 2 Main Pages on cardstock.
- Print Notebook Template A (BW) or B (color) on copy paper.
- * We have provided a Notebook Key for adults to help you when looking up the verses with your children.

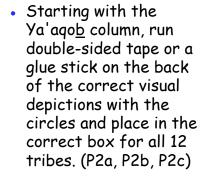
Matching Blessing with Tribe

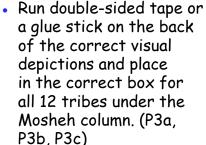
Genesis 49 & Deuteronomy 33



Instructions for the Notebook Page:

- If using BW Templates, color using medium of choice.
- Cut out all Template pieces. (P1)
- Using your Scriptures, turn to Gen. 49 and Deut. 33 and place the correct visual depiction in the appropriate box for each tribe.








P2a







РЗа



P2b



P₃b



Ρ1



P2c



РЗс

You now have a visual of both blessings given to the children of Yisra'el found in Gen. 49 by Ya'agob and Deut. 33 given by Mosheh.