# Parsha Pearls

# Shelach

"You Send"

Numbers 13:1 - 15:41 Katan Aleph



In This Edition: 37.1 - Evil Report Numbers 13 - 14



# Table of Contents

Parsha Pearls is a comprehensive resource that allows for complete customization by the parent. We understand that if you were to strive to accomplish all aspects of each lesson in one day it would be unrealistic and also overload for the child. It is our intention that this be used 'a la carte' so that it suits your specific needs. Our site caters to printing only the pieces you choose.

This page will provide quick links to get to the portion of the document for which you are looking. When you hover over the title a finger will appear. Click on it and you will be taken directly to that page.

If you are new to Parsha Pearls, we have created an Introduction document outlining how to use our lessons, as well as a Scriptural Inspiration document, which explains our titles and the Scriptural inspiration for them. We pray that Parsha Pearls blesses your home and that your children will grow to love the Word and to never depart from keeping Torah. As always, feel free to email us at parshapearls@mtoi.org if you have any questions.

Gem Seeking (The Main Lesson)	3
<ul> <li>Little Gems Story (Story for Younger Children)</li> <li>Little Gems Story Characters</li> </ul>	3 6
Counting What You Gained (Worksheets)	18
<ul> <li>Storing Up Treasure in My Heart (Memory Verse)</li> <li>Seeking Treasure (Questions from the Parsha)</li> <li>Word Search</li> <li>Maze</li> </ul>	18 20 22 23
Precious Possessions (Arts & Crafts)	24
<ul><li>Craft</li><li>Coloring Page</li></ul>	24 30
Sweetness of Torah	31
<ul> <li>Sweet Sounds of Torah (Song Corresponding to the Parsha)</li> <li>Sweet Taste of Torah (Snack Corresponding to the Parsha)</li> </ul>	31 32
Next Week's Treasure Hunt (Looking Ahead to Next Week's Parsha)	33

# Gem Seeking

## LITTLE GEMS STORY

#### Parent/Teacher Preparation:

Please see the <u>Instructions</u> for the <u>Little Gems Story</u> on the YMTOI website. This will help you to understand how to prepare for the story.

#### **Evil Report**

Shalom children! We are back with the Yisra'elites today as they are camped in the Wilderness of Paran, right near the land of Kena'an. Now, Yahweh had promised to give the land of Kena'an to the Yisra'elites, so He told Mosheh to send men to spy out the land and see what it was like. Each tribe was to send 1 man to go on this journey, for a total of 12 spies. (Place 10 spies along with Yehoshua and Kaleb on board.) One of these men was Yehoshua. (Point to Yehoshua.) He was from the tribe of Ephrayim. Another one of the spies was named Kaleb, and he was from the tribe of Yehudah. (Point to Kaleb.)

Mosheh instructed the 12 spies to enter the southern part of the land and continue to the mountains, so they could return and report what it was like. (Place mountain on other side of board.) It was the time of year that grapes were ripening, so Mosheh told them to be strong and to bring back some fruit from the land.

So the men set out on their journey to see the land. (Move 10 spies along with Yehoshua and Kaleb to the mountain.) When they arrived, they saw some descendants of Anaq living there, who were very big and tall. (Place 2 giants on board near mountain.) They left from there in a hurry. (Remove 2 giants from board.) Next they walked to a valley named Eshkol where they found huge fruit there. They cut down clusters of grapes so huge that they had to carry them on poles and gathered pomegranates and figs also. (Place 2 men holding grapes on pole, man holding basket of pomegranates, and man holding basket of figs on board.)

(Remove mountain, 2 men holding grapes on pole, man holding basket of pomegranates, and man holding basket of figs on board.)

After 40 days of spying out the land, the men returned from their trip. (Move spies and Yehoshua and Kaleb to other side of board.) When they arrived, they reported their findings to Mosheh and Aharon, and to all the children of Yisra'el. (Place Mosheh, Aharon, and a group of Yisra'elites on board.) They said that the land was good, a place of abundant fruit. They said, "We went to the land where you told us to go. Look, here is just a sample of the fruit that we found. The land is flowing with milk and honey!"

(Place man holding basket of pomegranates, man holding basket of figs and 2 spies holding grapes on pole on board.)



You would think they would know by now that Yahweh was on their side, and that they didn't need to be afraid of the people living in the land. But look what they said next! In front of all the Yisra'elites the spies moaned, "The cities there have walls, and the people there are strong! (Place walled city on other side of board.) We saw the descendants of Anaq living there, and also the Amalegites, the Hittites, the Yebusites, the Amorites, and the Kena'anites. They are stronger than we are; there's no way we could win a battle against them! They are giants - so big that they made us look like grasshoppers!" (Place 2 giants on board.)

#### (Remove walled city and 2 giants from board.)

But one of the spies, Kaleb, told the other spies to be quiet. He believed Yahweh was with them, and they could take possession of the land. But it was no use trying to convince the people of that. The Yisra'elites cried and cried. (Place sad and crying Yisra'elites on board.) They started complaining that it would have been better if they had died in Mitsrayim or in the wilderness. "In fact," they said, "We should just go back to Mitsrayim right now. Let's find a new leader who will take us back there." (Place angry and grumbling Yisra'elites on board.)

Well, this attitude did not make Mosheh and Aharon happy, and it certainly did not make Yahweh happy either. Mosheh and Aharon fell on their faces (remove Mosheh and Aharon and replace with prostrate Mosheh and Aharon on board), and Yehoshua and Kaleb tore their clothing (remove Yehoshua and Kaleb and replace with Yehoshua and Kaleb with torn clothing on board), which is how people used to show that they were really sad. Yehoshua and Kaleb told the people that the land was good, and that Yahweh could bring them into the land and give it to them. They told the people not to be afraid. But the people actually wanted to kill them for speaking like that!

# (Remove prostrate Mosheh and Aharon and Yeshoshua and Kale<u>b</u> with torn clothing from board.)

Well, in no time at all Yahweh showed up in the Tent of Meeting. He was very, very unhappy. (Place sad emoji on board.) He had done so much for the Yisra'elites, but they still did not trust Him. He said that He no longer wanted those complaining Yisra'elites to be His people. But Mosheh begged Yahweh to reconsider. (Place Mosheh on board.) He was concerned that it would look to other nations like Yahweh was not powerful enough to bring His people to the land that He promised them.

Because Yahweh is patient, loving, and forgiving, He agreed to forgive the people. (Remove sad emoji from board and place caring emoji on board.) But He would still have to punish them for their disobedience. There were many, many who had seen all the great things Yahweh had done to free them from Mitsrayim and lead them safely through the wilderness, yet they still complained and disobeyed Him.

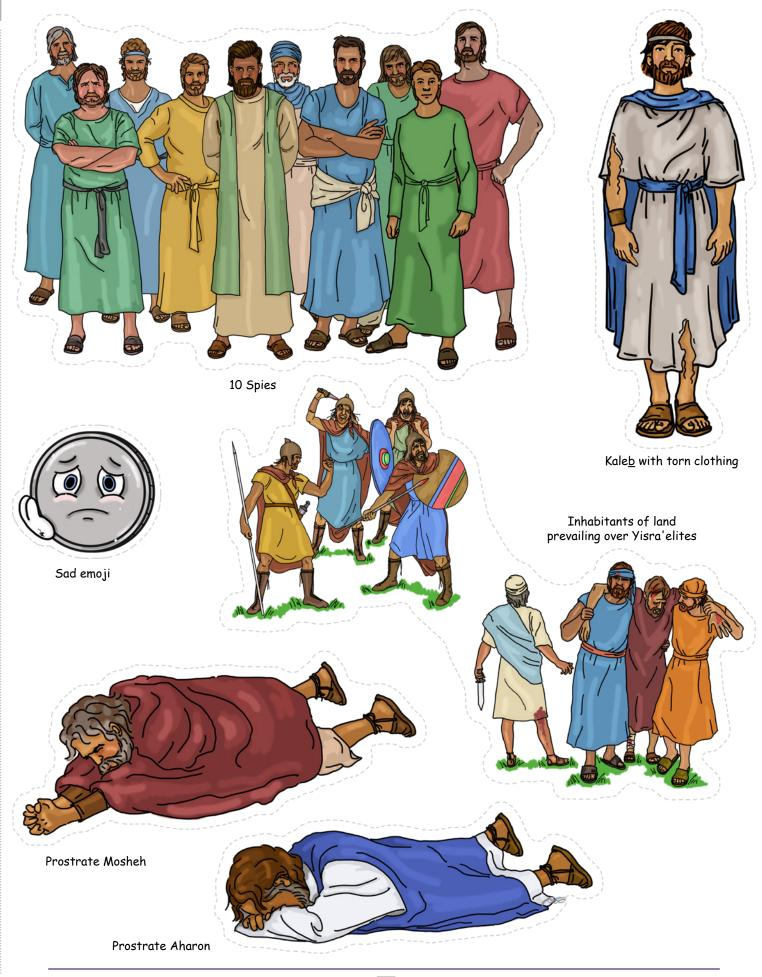
Because they would not believe Him, Yahweh decreed that none of them would be allowed to enter and possess the land He had promised them. Only Yehoshua and Kaleb would be allowed to enter, because they had a different kind of spirit in them - an obedient spirit. (Place Yehoshua and Kaleb on board.)




Yahweh told Mosheh to turn the people back the next day and travel into the wilderness by the Way of the Sea of Reeds. He decreed that all the registered people age 20 and older would die in the wilderness because of their grumbling. They would have to wander in the wilderness for 40 more years - a year for each day that they spied out the land. During that time, their little ones would grow up; so it was their children who would finally get to go in and live in the land that they themselves had rejected. (Place land of Kena'an on board.)

As for the spies who had brought the bad report about the land, they got sick and died, while Yehoshua and Kaleb remained alive. (Remove 10 spies from board.) When Mosheh went to tell the Yisra'elites all that Yahweh had decreed against them, they were sorry that they had sinned. (Move Mosheh next to sad Yisra'elites.) Now they wanted to muster their fighting men and go take the land, as Yahweh had first told them to do. Mosheh warned them that it was a bit late for that, because Yahweh was not with them anymore. But they decided to go up to the mountain top anyway, without Mosheh and without the ark of the Witness. Just as Mosheh expected, the people who lived there beat the Yisra'elites, because they had not listened to Yahweh or to Mosheh. (Place inhabitants of land prevailing over Yisra'elites on board.) One important thing to learn from this story children, is that we should always listen to Yahweh, no matter what!

Well children, we have come to the end of our story for today. We will see you next week for another exciting Little Gems story!






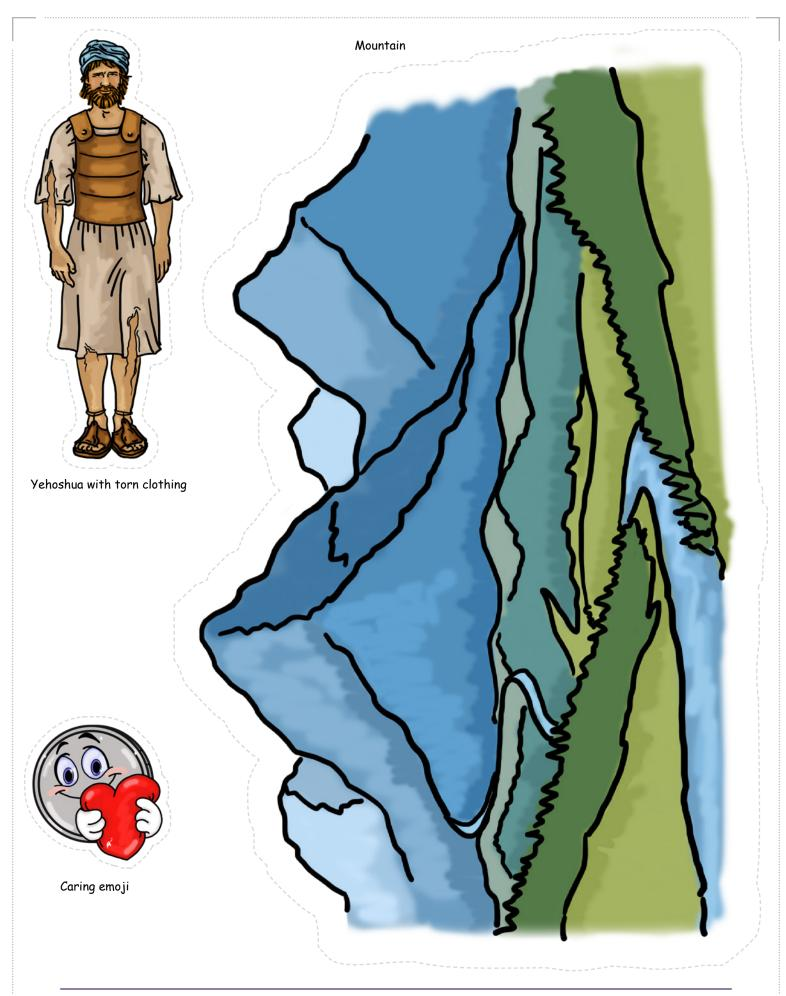


















Land of Kena'an









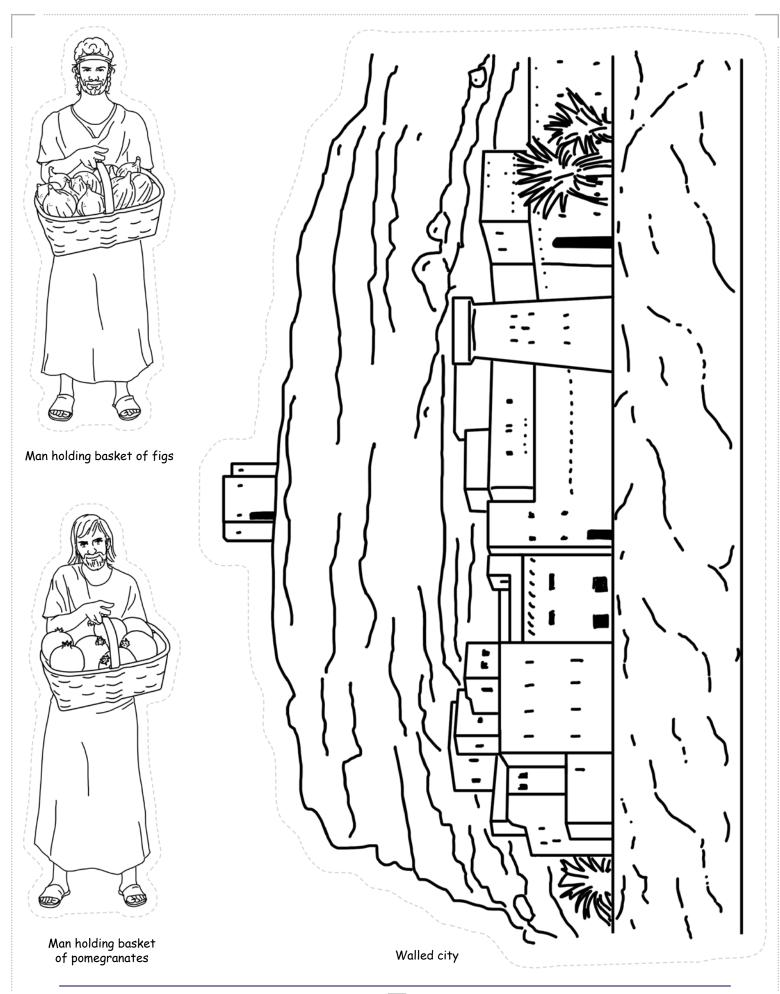


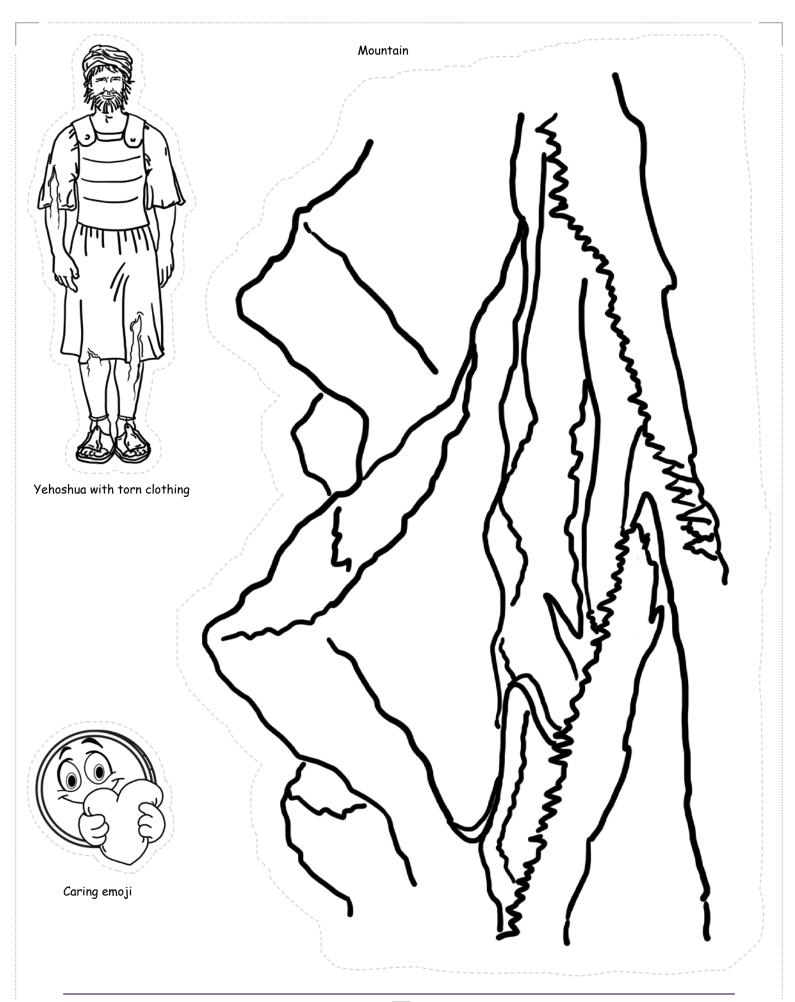




WWW.YMTOI.ORG









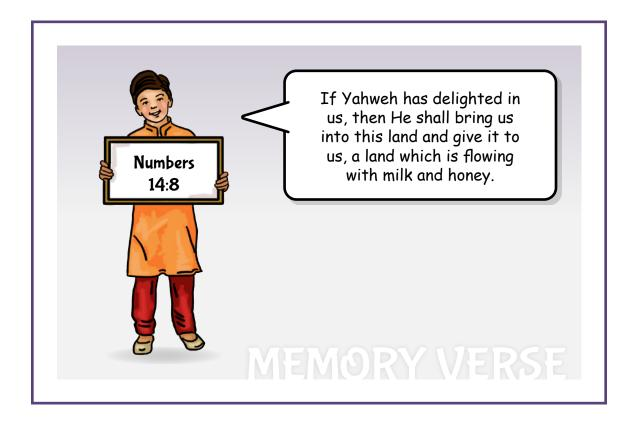
Land of Kena'an

# Counting What You Gained

This next section is intended to be reinforcement of the lessons learned during this parsha. Choose the activities that best fit your child.

#### STORING UP TREASURE IN MY HEART

The Katan Aleph memory verse for this Torah portion is Numbers 14:8. If they have not already done so, begin to help them to memorize the verse. Be creative and try acting it out, or putting it to music.



Use this space to draw a picture of the verse memorized.						
Use this s	pace to write	out the ver	se memorize	d.		

## **SEEKING TREASURE**

Circle the correct choices.

1. What did Mosheh want the men to spy out? (13:2)









2. How many spies did Mosheh send out to spy the land of Kena'an? (13:2)









3. By which way did Mosheh tell them to go to Kena'an? (13:17)







4. What season of the first-fruits was it? (13:20)









5. What did they cut down and bring back on a pole? (13:23)









6. What did the men say that the land flowed with? \_\_\_\_\_ and honey (13:27)

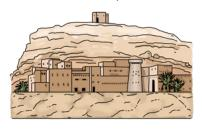








7. How did the spies describe the cities in the land of Kena'an? (13:28)







8. How many spies came back with an evil report? (13:32)









9. How did the 10 men describe the inhabitants of the land? (13:32)



warriors



great size



hairy



cry babies

10. How did the 10 men describe how the Nephilim saw them in their eyes? (13:33)



grasshopper



turtle




locust



ant

## **WORD SEARCH**

Search for the hidden words from this week's parsha.




GRAPES

**FIGS** 

**MILK** 

HONEY

## MAZE



# Precious Possessions

#### **CRAFT**

#### **Materials:**

- · Cardstock white
- Device to punch hole through bottom of can such as screwdriver/hammer
- Single serving *Pringles* can
- 5/8" dowel
- Purple glitter glue
- · Purple pompoms
- · Double-sided foam dimensional
- Double-sided adhesive tape
- Clear tape
- Scissors
- Coloring pencils, crayons or markers
- Craft Templates: A & B (BW) or C & D (color)

#### Parent/Teacher Preparation:

- Print Craft Templates of choice on white cardstock.
- · Punch hole for dowel in bottom of the can. (P1)

#### Instructions for the Craft:

- If using BW Templates, color using medium of choice.
- Cut out the templates. (P2)
- Using green paint or a marker, color the dowel <sup>3</sup>/<sub>4</sub> of the way starting from the bottom. (P3)
- Set aside to dry.
- Wrap the scene around the *Pringles* can and secure one end with double-sided adhesive tape. (P4)
- Lay the other end of the scene over the tape.
   (P5)
- Tape ends together with clear tape.

## 12 Spies – 2 Views

Numbers 13:27-33



















4

Р5

#### Instructions for the Craft Cont'd:

#### Embellish the Grapes


- Using purple glitter glue and/or pompoms, embellish the grapes. (P6a, P6b)
- Set aside to dry.

#### Making the Giant

- Roll double-sided tape on the tab of the giant's torso and connect the 2 body parts. (P7a, P7b)
- Beginning above the knees, accordion fold the giant's body 3-4 times, making sure to stop just below the giant's hands. (P8)



- Adhere a foam dimensional to both sides of your dowel at the top. (P9)
- Place the giant on one side of the dowel, making sure that legs are free to stretch and shrink. (P10)
- Place the grapes on the other side of the dowel, making sure that the grapes are hidden behind the giant's body. (P11)
- Your dowel is now ready to be inserted into the *Pringles* can to reveal 2 scenes. (P12)
- Your giant can be raised to look really tall to the 10 spies. (P13)
- Your grapes can be revealed to show the good things the 2 spies Yehoshua and Kaleb focused on. (P14)









P7a

P7b





Р8

Р9





P10

P11






P13

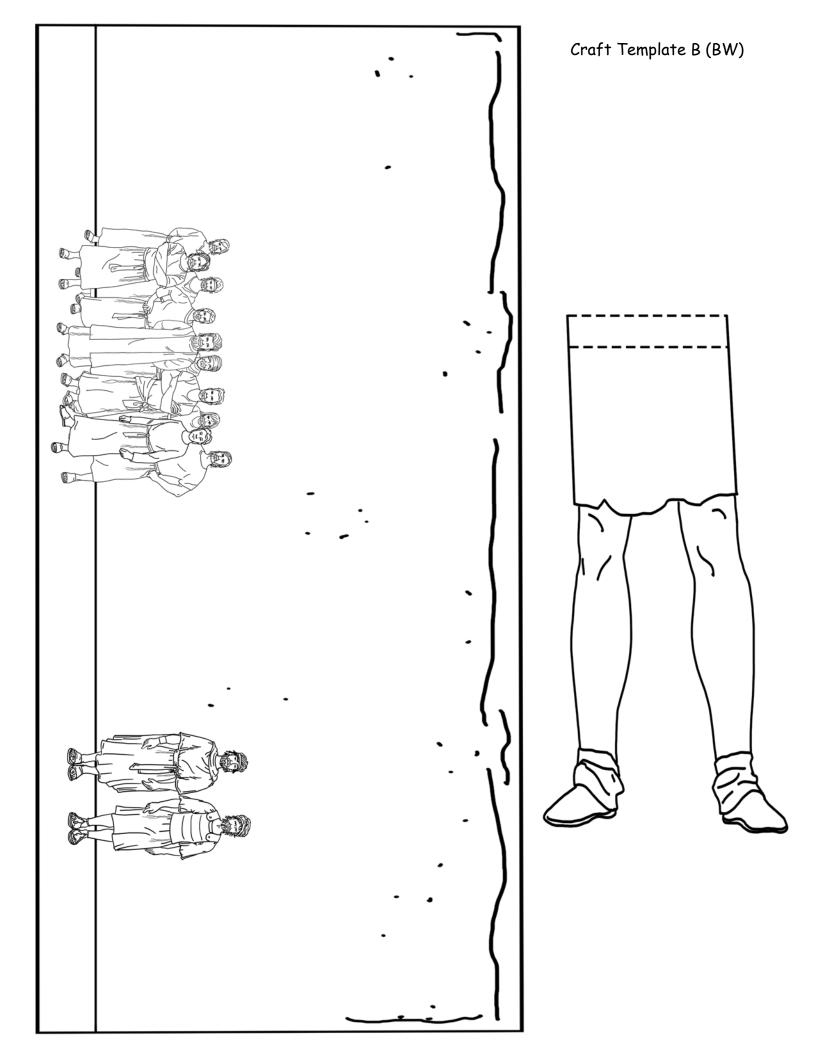
You now have a visual representation of 2 scenes revealing that the 10 spies focused on the giants and how scary there were. While on the other side, Yehoshua and Kaleb focused on the good things the land had to offer.





P14














# **Sweetness of Torah**

## **SWEET SOUNDS OF TORAH**

#### (Sing Praises to His Name)

Here is the link for this song: https://www.podomatic.com/podcasts/steveberkson/episodes/2017-06-11T04\_25\_42-07\_00 Sing to tune of "London Bridges"

#### Twelve Spies went to Kena'an

Twelve spies went to Kena'an land, Kena'an land, Kena'an land Twelve spies went to Kena'an land, what did they see?

They stayed in Kena'an forty days, forty days, forty days They stayed in Kena'an forty days, this is what they found

Pomegranates, figs and grapes, figs and grapes and grapes, a land of milk and honey





## SWEET TASTE OF TORAH

This snack relates to this week's parsha. Please take these as suggestions and make necessary changes based on your individual dietary needs.

## Grapes & Figs on Poles with Pomegranate Juice

Numbers 13:23



## Ingredients:

- Grapes (your choice)
- Figs
- Pretzel rods (represents the poles)
- Pomegranate juice

#### **Instructions:**

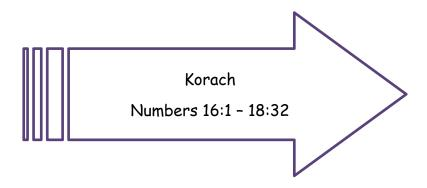
Place your grape cluster and figs under your pretzel rod to represent the poles that carried the large fruit. Serve some pomegranate juice as well.

You can also serve grapes, pomegranates and figs or milk and honey!



# Next Week's Treasure Hunt

#### **Next Week's Torah Portion**



## Suggested Reading Schedule

Monday: Num. 16:1-22 The rebellion of Qorah,

Dathan and Abiram and the 250 tribal leaders

Tuesday: Num. 16:23-50 The punishment of the

rebels; The plague upon Yisra'el for grumbling

Wednesday: Num. 17 The budding of Aharon's rod

Thursday: Num. 18:1-19 The duties of the priesthood

and Lewites; The offerings

for the priests

Friday: Num. 18:20-32 The Torah regarding land

inheritance; Tithes for the priests and Lewites

